

Corporate Technology

Formal security analysis and certification in industry, at the examples of an AADS¹ and the AVANTSAR project



Dr. David von Oheimb Siemens Corporate Technology, Security

Guest lecture on invitation by Dr. Ricarda Weber at the CS department of TU Munich, Germany, 04 June 2011

http://www.sec.in.tum.de/security-engineering-ss11/

¹Airplane Assets Distribution System

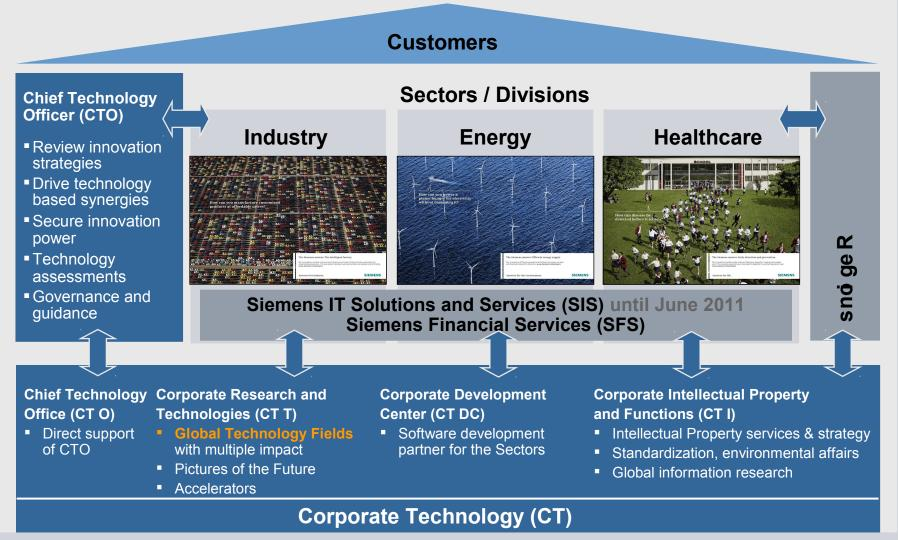
Overview

IT Security at Siemens Corporate Technology

- Software distribution systems
- Common Criteria certification
- Formal security analysis
- Alice-Bob protocol model
- Validation with AVISPA Tool
- Conclusion on AADS
- Research project AVANTSSAR

Corporate Technology: Role within Siemens Networking the integrated technology company

3



© Siemens AG, Corporate Technology, Dr. David von Oheimb, 2011


SIEMENS

Corporate Technology: around 3,000 R&D employees SIEMENS Present in all leading markets and technology hot spots



GTF IT-Security – Competences ensure innovation **SIEMENS** for secure processes and protection of critical infrastructure

Competences Areas



Communication and Network Security

- Secure Communication Protocols and IP-based Architectures
- Sensor & Surveillance Security
- Security for Industrial Networks, Traffic Environments, and Building Technologies

Application Security & Methods

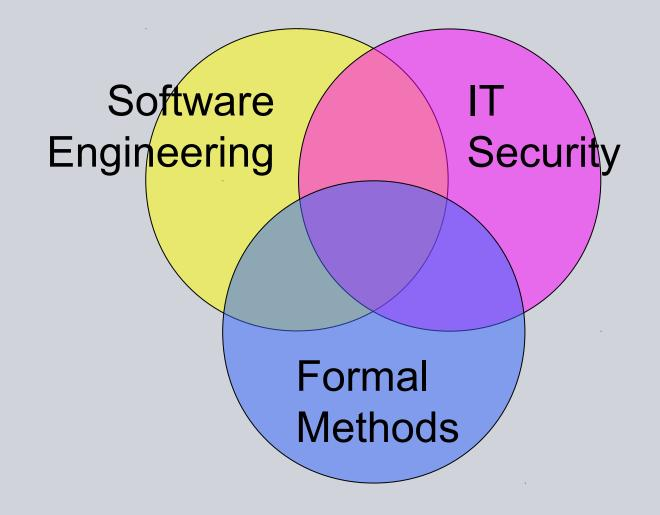
- Secure Service Oriented Architectures
- Enterprise Rights Management
- Trusted Computing
- Control Systems & SCADA Security
- Certification Support & Formal Methods

Cryptography

- Security for Embedded Systems
- RFId Security
- Anti-counterfeiting / anti-piracy
- Side Channel Attack Robustness



Fields

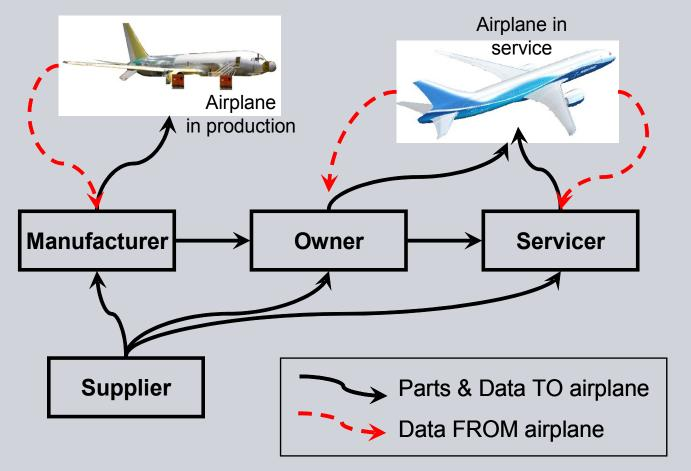


Overview

- IT Security at Siemens Corporate Technology
- Software distribution systems
- Common Criteria certification
- Formal security analysis
- Alice-Bob protocol model
- Validation with AVISPA Tool
- Conclusion on AADS
- Research project AVANTSSAR

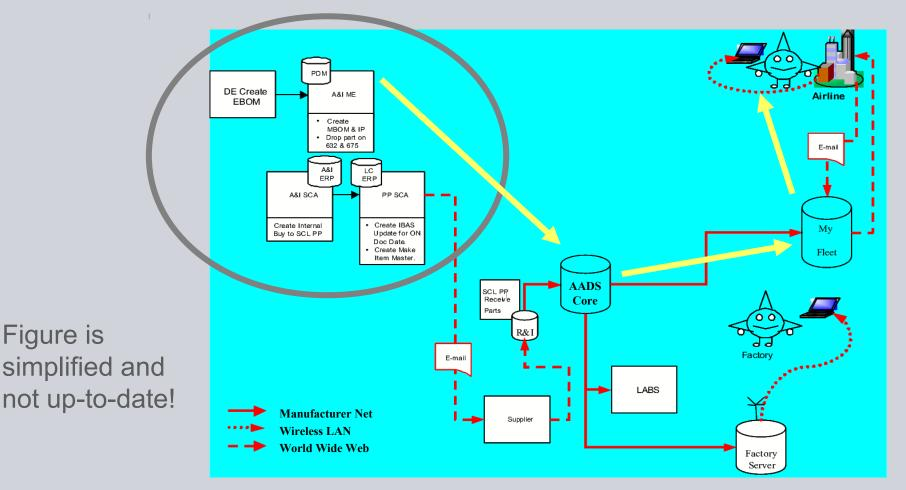
Airplane Assets Distribution System (AADS)

AADS is a system for storage and distribution of airplane assets, including *Loadable Software Airplane Parts* (LSAP) and airplane health data



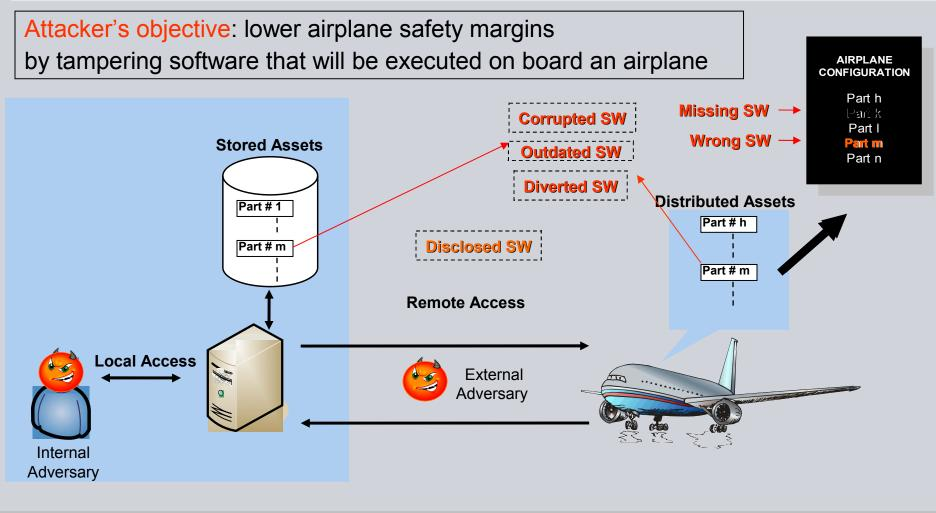
Airplane Assets Distribution System architecture

A complex distributed store-and-forward middleware with OSS components



9

Security threats at the AADS example



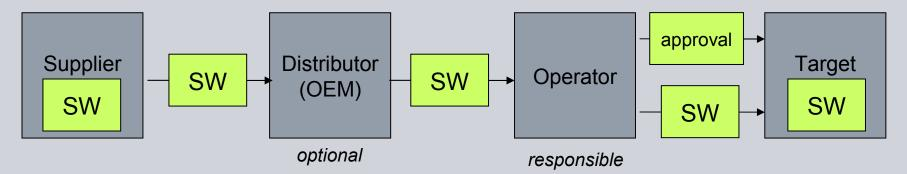
Corruption/InjectionWrong VersionDiversionDisclosure.www.ct.siemens.com10© Siemens AG, Corporate Technology, Dr. David von Oheimb, 2011

Software Distribution System (SDS)

ICT systems with networked devices in the field performing safety-critical and/or security-critical tasks. Field devices require secure software update.

\rightarrow Software Distribution System (SDS):

System providing secure distribution of software (SW) from software supplier to target devices in the field

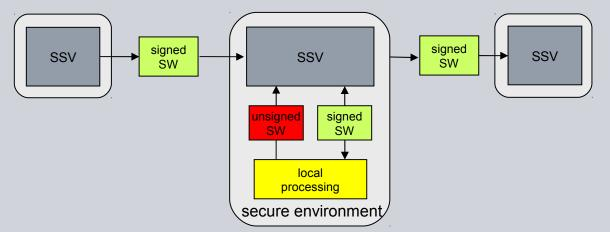


Transition from media-based (CD-ROMs etc.) to networked SW transport increases security risks due to transport over open, untrusted networks

Software Signer Verifier (SSV)

Each node in SDS runs an SSV instance, used for:

- Introducing unsigned software into the SDS, by digitally signing and optionally encrypting it
- Verifying the signature on software received from other SSVs, checking integrity, authenticity and authorization of the sender
- Approving software by adding an authorized signature
- Delivering software out of the SDS after successfully verifying it



Overview

- IT Security at Siemens Corporate Technology
- Software distribution systems
- Common Criteria certification
- Formal security analysis
- Alice-Bob protocol model
- Validation with AVISPA Tool
- Conclusion on AADS
- Research project AVANTSSAR

IT Security as a System Engineering Problem

 IT security aims at preventing, or at least detecting, unauthorized actions by agents in an IT system.

In the AADS context and others, security is a prerequisite of safety.

Safety aims at the absence of accidents (→ airworthiness)

Situation: security loopholes in IT systems actively exploited
Objective: thwart attacks by eliminating vulnerabilities
Difficulty: IT systems are very complex. Security is interwoven with the whole system, so very hard to assess.

Remedy: evaluate system following the Common Criteria approach

- address security systematically in all development phases
- perform document & code reviews and tests
- for maximal assurance, use formal modeling and analysis

© Siemens AG, Corporate Technology, Dr. David von Oheimb, 2011

Common Criteria (CC) for IT security evaluation





product-oriented methodology for IT security assessment **ISO**/IEC **standard** 15408 Current version: 3.1R3 of July 2009

Aim: gain confidence in the security of a system

- What are the objectives the system should achieve?
- Are the measures employed appropriate to achieve them?
- Are the measures implemented and deployed correctly?

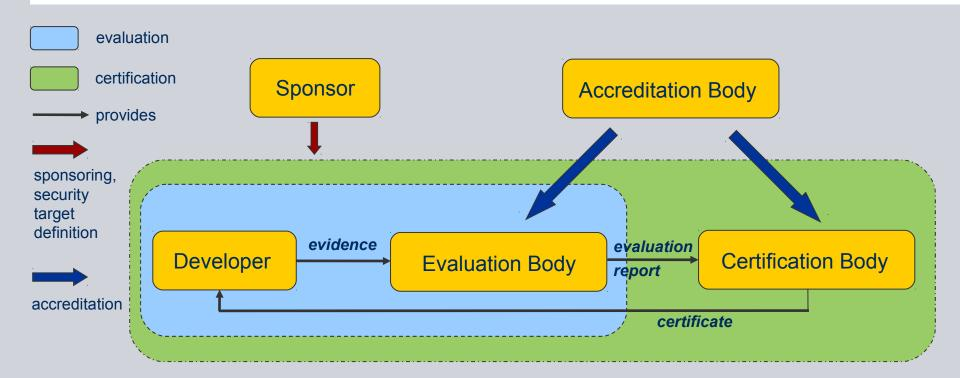
© Siemens AG, Corporate Technology, Dr. David von Oheimb, 2011

CC General Approach

Approach: assessment of system + documents by neutral experts

- Gaining understanding of the system's security functionality
- Checking evidence that the functionality is correctly implemented
- Checking evidence that the system integrity is maintained

CC Process Scheme



Certification according to the Common Criteria is a rather complex, time consuming and expensive process.

A successful, approved evaluation is awarded a certificate.

www.ct.siemens.com

CC: Security Targets

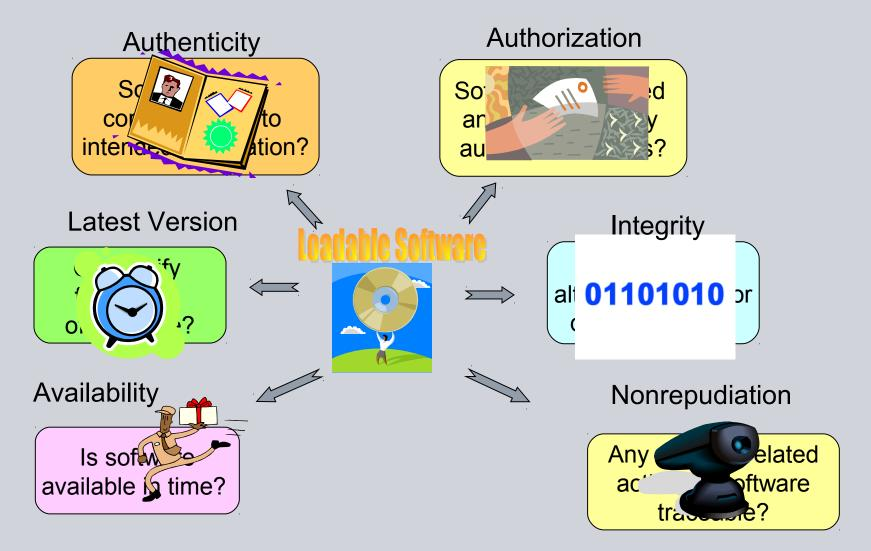
 Security Target (ST): defines extent and depth of the evaluation for a specific product called *Target of Evaluation (TOE)* Protection Profile (PP): defines extent and depth of the evaluation for a whole class of products, i.e. firewalls
 STs and PPs may inherit ('*claim*') other PPs.

ST and PP specifications use generic "construction kit":
Building blocks for defining Security Functional Requirements (SFRs)
Scalable in depth and rigor: Security Assurance Requirements (SARs) layered as Evaluation Assurance Levels (EALs)

AADS Security Specification: CC Protection Profile (1)

- 1. Introduction
- 2. System Description Target of Evaluation (TOE)
- 3. Security Environment
 - Assets and Related Actions
 - Threats
 - Security Assurance Requirements (EAL)
 - Assumptions
- 4. Security Objectives
 - ...
 - ---

Security Objectives for the AADS



AADS Security Specification: CC Protection Profile (1a)

- 1. Introduction
- 2. System Description Target of Evaluation (TOE)
- 3. Security Environment
 - Assets and Related Actions
 - Threats
 - Security Assurance Requirements (EAL)
 - Assumptions
- 4. Security Objectives
 - Rationale (Objectives and Assumptions cover Threats)

- . . .



Threats Addressed by the AADS Security Objectives

Threats Objectives			Safety-re	levant		Business-relevant				
		Corruption	Misconfiguration	Diversion	Staleness	Unavailability	Late Detection	False Alarm	Repudiation	
Safety- relevant	Integrity	\checkmark								
	Correct Destination			\checkmark						
	Latest Version				\checkmark					
	Authentication	\checkmark								
	Authorization	\checkmark								
	Timeliness				\checkmark					
	Availability					\checkmark				
Business- Relevant	Early Detection						\checkmark			
	Correct Status									
	Traceability	\checkmark								
	Non-repudiation									
	Part_Coherence	\checkmark	\checkmark	\checkmark						
	Loading_Interlocks	\checkmark	\checkmark	\checkmark						
Environment	Protective_Channels	\checkmark								
	Network_Protection				\checkmark	\checkmark				
	Host_Protection	\checkmark							\checkmark	
	Adequate_Signing	\checkmark								
Assumptions	Configuration									
	Development	\checkmark			\checkmark	\checkmark	\checkmark		\checkmark	
	Management	\checkmark							\checkmark	

www.ct.siemens.com

© Siemens AG, Corporate Technology, Dr. David von Oheimb, 2011

AADS Security Specification: CC Protection Profile (2)

- 1. Introduction
- 2. System Description
- 3. Security Environment
 - Assets and Related Actions
 - Threats
 - Security Assurance Requirements (EAL)
 - Assumptions
- 4. Security Objectives
 - ...
 - Rationale
- 5. Security Functional Requirements
 - . . .
 - ...



CC: Security Functional Requirements (SFRs) overview

FAU: Security audit

- Security audit automatic response (FAU_ARP)
- Security audit data generation (FAU_GEN)
- Security audit analysis (FAU_SAA)
- Security audit review (FAU_SAR)
- Security audit event selection (FAU_SEL)
- Security audit event storage (FAU_STG)
- FCO: Communication
- FCS: Cryptographic support
- FDP: User data protection
- FIA : Identification and authentication
- FMT: Security management
- **FPR:** Privacy
- **FPT: Protection of the TSF**
- FRU: Resource utilization
- FTA: TOE access
- FTP: Trusted path/channels

www.ct.siemens.com

AADS Security Specification: CC Protection Profile (2)

- 1. Introduction
- 2. System Description
- 3. Security Environment
 - Assets and Related Actions
 - Threats
 - Security Assurance Requirements (EAL)
 - Assumptions
- 4. Security Objectives
 - ...
 - Rationale
- 5. Security Functional Requirements
 - Rationale (omitted here)

AADS Security Specification: CC Protection Profile (3)

- 1. Introduction
- 2. System Description
- 3. Security Environment
 - Assets and Related Actions
 - Threats
 - Security Assurance Requirements: Evaluation Assurance Level
 - Assumptions
- 4. Security Objectives
 - ...
 - Rationale
- 5. Security Functional Requirements
 - ...
 - Rationale

	Assurance class	Assurance Family		Assurance Components by Evaluation Assurance Level					SIEMENS	
CC: EALs		ADV_ARC	EAL1	EAL2	EAL3	EAL4	EAL5	EAL6	EAL/	
		ADV_FSP	1	2	3	4	5	5	6	
	Development	ADV_IMP				1	1	2	2	
	Development	ADV_INT					2	3	3	
		ADV_SPM						1	1	
Security		ADV_TDS		1	2	3	4	5	6	
· · · · · · · · · · · · · · · · · · ·	Guidance	AGD_OPE	1	1	1	1	1	1	1	
Assurance	documents	AGD_PRE	1	1	1	1	1	1	1	
Requirements		ALC_CMC	1	2	3	4	4	5	5	
		ALC_CMS	1	2	3	4	5	5	5	
(SARs)	Life-cycle support	ALC_DEL		1	1	1	1	1	1	
		ALC_DVS			1	1	1	2	2	
grouped as		ALC_FLR								
grouped as		ALC_LCD			1	1	1	1	2	
		ALC_TAT				1	2	3	3	
Evaluation		ASE_CCL	1	1	1	1	1	1	1	
		ASE_ECD	1	1	1	1	1	1	1	
Assurance	Security	ASE_INT	1	1	1	1	1	1	1	
Levels	Target	ASE_OBJ	1	2	2	2	2	2	2	
(EALs)	evaluation	ASE_REQ	1	2	2	2	2	2	2	
(CALS)		ASE_SPD		1	1	1	1	1	1	
		ASE_TSS	1	1	1	1	1	1	1	
		ATE_COV		1	2	2	2	3	3	
	Tests	ATE_DPT			1	2	3	3	4	
	1 0818	ATE_FUN		1	1	1	1	2	2	
		ATE_IND	1	2	2	2	2	2	3	
www.ct.siemens.com	Vulnerability assessment	AVA_VAN	1	2	2	3	4	5	5	David von Oheimb, 2011

CC: Evaluation Assurance Level 2

Development	ADV_ARC.1 Security architecture description ADV_FSP.2 Security-enforcing functional specification ADV_TDS.1 Basic design			
Guidance documents	AGD_OPE.1 Operational user guidance AGD_PRE.1 Preparative procedures			
Life-cycle support	ALC_CMC.2 Use of a CM system ALC_CMS.2 Parts of the TOE CM coverage ALC_DEL.1 Delivery procedures			
Security Target Evaluation	ASE_XYZ (6 families of components)			
Tests	ATE_COV.1 Evidence of coverage ATE_FUN.1 Functional testing ATE_IND.2 Independent testing - sample			
Vulnerability analysis	AVA_VAN.2 Vulnerability analysis			
. www.ct.siemens.com 28	© Siemens AG, Corporate Technology, Dr. David von Oheimb, 2011			

CC: Evaluation Assurance Level 4

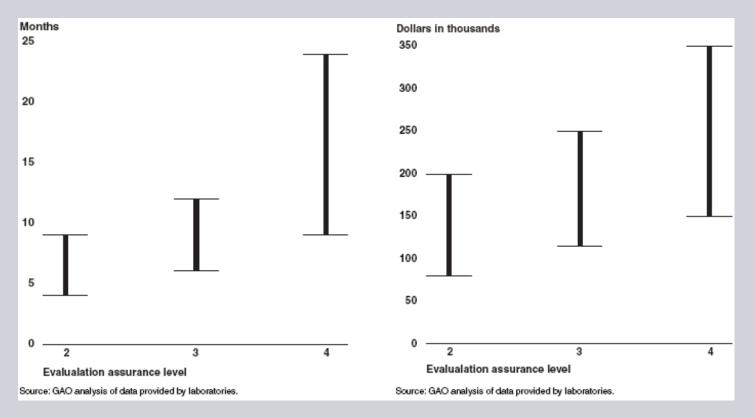
Development Guidance documents	ADV_FSP.4 Complete functional specification ADV_IMP.1 Implementation representation of the TSF ADV_TDS. 3 Basic modular design
Life-cycle support	ALC_CMC.4 Production support, acceptance procedures and automation ALC_CMS.4 Problem tracking CM coverage ALC_DVS.1 Identification of security measures ALC_LCD.1 Developer defined life-cycle model ALC_TAT.1 Well-defined development tools
Tests	ATE_COV.2 Analysis of coverage ATE_DPT.2 Testing: security enforcing modules
Vulnerability analysis	AVA_VAN.3 Focused vulnerability analysis
www.ct.siemens.com 29	© Siemens AG, Corporate Technology, Dr. David von Oheimb, 2011

CC: Evaluation Assurance Level 6

Development	ADV_FSP.5 Complete semi-formal functional spec. with additional error information
	ADV_IMP.2 Implementation of the TSF
	ADV INT.3 Minimally complex internals
	ADV SPM.1 Formal TOE security policy model
	ADV TDS.5 Complete semi-formal modular design
Guidance documents	
Life-cycle support	ALC CMC.5 Advanced support
	ALC CMS.5 Development tools CM coverage
	ALC DVS.2 Sufficiency of security measures
	ALC_TAT.3 Compliance with implementation standards
	– all parts
Security Target Evaluation	
Tests	ATE_COV.3 Rigorous analysis of coverage
	ATE_DPT.3 Testing: modular design
	ATE_FUN.2 Ordered functional testing
Vulnerability analysis	AVA_VAN.5 Advanced methodical vulnerability analysis
www.ct.siemens.com 30	© Siemens AG, Corporate Technology, Dr. David von Oheimb, 2011

CC: Factors determining the evaluation effort

- Boundary of TOE vs. TOE environment
- Definition of Threats and Security Objectives for the TOE
- Definition of Security Functional Requirements (SFRs)
- Selection of Evaluation Assurance Level (EAL)





© Siemens AG, Corporate Technology, Dr. David von Oheimb, 2011

Selection of Evaluation Assurance Level (EAL) for AADS

	Flight safety	Airline business
Threat Level	T5 : XXX = significant	T4: XXX = little
assume sophisticated adversary with moderate resources who is willing to take XXX risk	e.g. intl. terrorists	e.g. organized crime,
		sophisticated hackers,
		intl. corporations
Information Value	V5: YYY=	V4: YYY = serious
violation of the protection policy would cause	exceptionally grave	Risk: airplanes out of
YYY damage to the security, safety, financial	Risk: loss of lives	service, or damage
posture, or infrastructure of the organization		airline reputation
Evaluation Assurance Level	EAL 6: semi-formally	EAL 4: methodically
for the given Treat Level and Information Value	verified design and tested	designed, tested, and reviewed

Evaluating the whole AADS at EAL 6 would be extremely costly. Currently available Public Key Infrastructure (PKI) certified only at EAL 4. Two-level approach: evaluate only LSAP integrity & authenticity at EAL6.

Hybrid security assessment

- Highest CC evaluation assurance levels (EAL 6-7) require formal analysis
- SDS usually are complex distributed systems with many components



General problems:

- Highly critical system, but (complete) formal analysis too costly
- CC offer only limited support ("CAP") for modular system evaluation

Pragmatic approach:

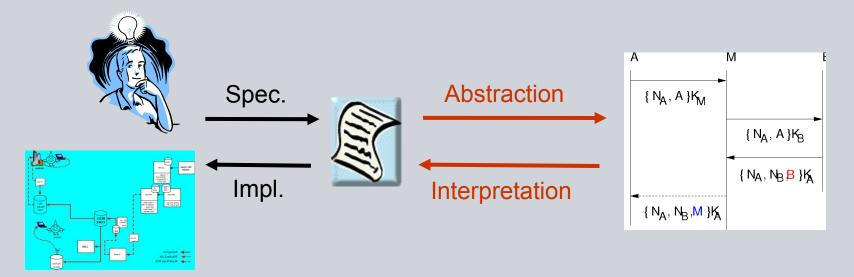
- Define confined security kernel with generic component: SSV
- Software Signer Verifier (SSV) handles digital signatures at each node
- Evaluate SSV according to Common Criteria EAL4 (non-formal)
- Analyze the interaction of SSVs in a formal way (→ crypto protocol)

Overview

- IT Security at Siemens Corporate Technology
- Software distribution systems
- Common Criteria certification
- Formal security analysis
- Alice-Bob protocol model
- Validation with AVISPA Tool
- Conclusion on AADS
- Research project AVANTSSAR

Formal Security Analysis: Approach and Benefits

Mission: security analysis with maximal precision Approach: formal modeling and verification



Improving the quality of the system specification Checking for the existence of security loopholes High-Level Protocol Spec. Language Model checkers (AVISPA tools)

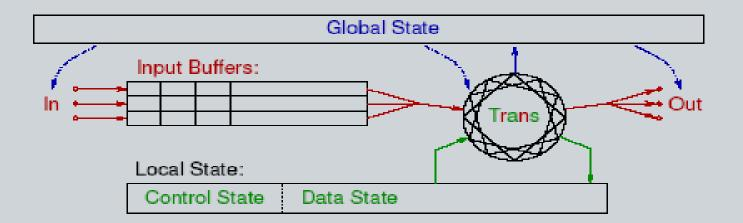
Interacting State Machines Interactive theorem prover (Isabelle)

Formal Security Models

- A security policy defines what is allowed (actions, data flow, ...) typically by a relationship between subjects and objects.
- A security model is a (+/- formal) description of a policy and enforcing mechanisms, usually in terms of system states or state sequences (traces).
- Security verification proves that mechanisms enforce policy.
- Models focus on specific characteristics of the reality (policies).
- Types of formal security models
 - Automata models
 - Access Control models
 - Information Flow models
 - Cryptoprotocol models

Interacting State Machines (ISMs)

Automata with (nondeterministic) state transitions + buffered I/O, simultaneously on multiple connections.



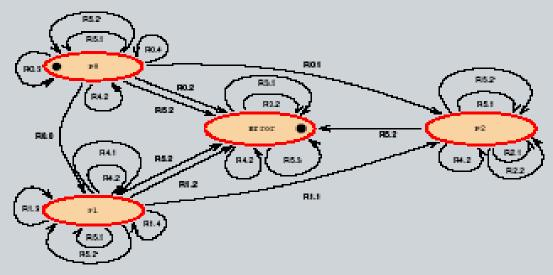
Transitions definable in executable and/or axiomatic style. An ISM system may have changing global state. Applicable to a large variety of reactive systems. By now, not much verification support (theory, tools).



Formal model of Infineon SLE 66 Smart Card Processor



State Transition Diagram (abstracted):



First higher-level (EAL5) certification for a smart card processor!

Formal RBAC model of Complex Information System

Is the security design (with emergency access etc.) sound? subroles Privileges: $roles \subseteq user \times role$ $subroles \subseteq role \times role$ $(u, p) \in roles \circ subroles^* \circ privs$ *privs* ⊆ role × privilege Permissions: groups ⊂ user × group $subgroups \subseteq group \times group$ $gperms \subseteq group \times permission$ entry sub groups $uperms \subseteq user \times permission$ $(u, p) \in (groups \circ subgroups^* \circ gperms(e)) \cup uperms(e)$

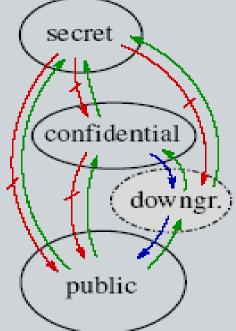
"nagging questions" \rightarrow clarifications improving specification quality. Open issue: relation between model and implementation (\rightarrow testing).

Information Flow Models

- Identify knowledge/information domains
- Specify allowed flow between domains
- Check the observations that can be made about state and/or actions
- Consider also indirect and partial flow
- Classical model: Noninterference (Goguen & Meseguer)
- Many variants: Non-deducability, Restrictiveness, Non-leakage, ...

Very strong, but rarely used in practice Available: connection with ISMs

www.ct.siemens.com



Language-based Information Flow Security

- Policy: no assignments of high-values to low-variables, enforced by type system
- Semantically: take (x, y) as elements of the state space with high-level data (on left) and low-level data (on right).
 - Step function $S(x, y) = (S_H(x, y), S_L(x, y))$ does not leak information from high to low if $S_L(x_1, y) = S_L(x_2, y)$ (functional independence). Observational equivalence $(x, y) \stackrel{L}{\sim} (x', y') :\longleftrightarrow y = y'$ allows re-formulation:

$$s \stackrel{L}{\sim} t \longrightarrow S(s) \stackrel{L}{\sim} S(t)$$
 (preservation of $\stackrel{L}{\sim}$)

Generalization to action sequences α and arbitrary policies \rightsquigarrow

Cryptoprotocol models

Describe message exchange between processes or principals

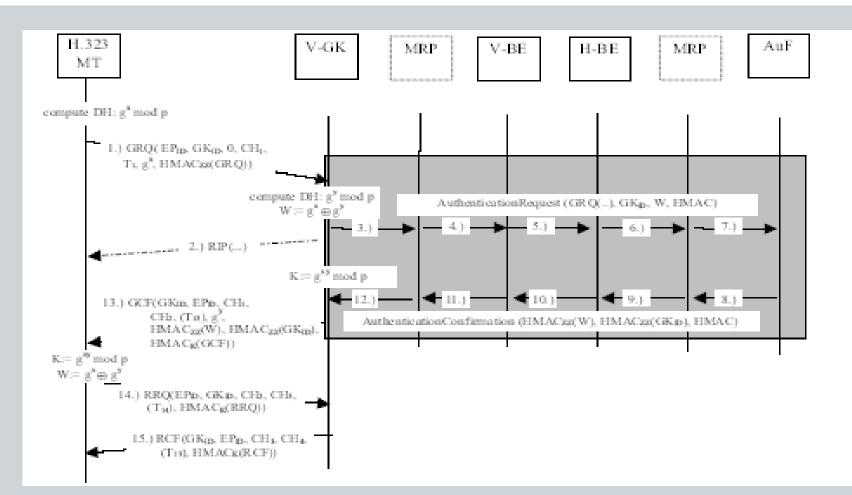


- Take cryptographic operations as perfect primitives
- Describe system with specialized modeling languages
- State secrecy, authentication, ... goals
- Verify (mostly) automatically using model-checkers

EU project AVISPA , ...

SIEMENS

Example: H.530 Mobile Roaming Authentication



Two vulnerabilities found and corrected. Solution standardized.

www.ct.siemens.com

Overview

- IT Security at Siemens Corporate Technology
- Software distribution systems
- Common Criteria certification
- Formal security analysis
- Alice-Bob protocol model
- Validation with AVISPA Tool
- Conclusion on AADS
- Research project AVANTSSAR

Formal modeling: Alice-Bob notation

A - M -> B	message M sent from A to B
Asset	a software item including its identity
h(M)	the hash value (i.e. cryptographic checksum) of content \mathbb{M}
M.N	the concatenated contents of $\mathbb M$ and $\mathbb N$
{M}_inv(K)	content M digitally signed with private key K
{M}_K	content M encrypted with public key K

Formal modeling: SDS protocol structure

SUP: software supplier with private key inv(KSUP)

- **DIS: software distributor with private key** inv (KDIS)
- **OP** : target operator with private key inv (KOP)
- **TD** : target device with private key inv (KTD)

Signatures comprise hash value of asset and **identity of intended receiver** Signatures are applied in parallel (rather than nested or linearly)



Formal modeling: SDS approvals and certificates

- Approval information partially modelled: operator determines target
- Certificate of a node relates its identity with its public key, e.g. certificate of supplier SUP: CertSUP = {SUP.KSUP}_inv(KCA)
- Certificate authority (CA) with private key inv (KCA)
- Certificates are self-signed or signed by CA
- Locally stored sets of public keys of trusted SSVs and CAs

Overview

- IT Security at Siemens Corporate Technology
- Software distribution systems
- Common Criteria certification
- Formal security analysis
- Alice-Bob protocol model
- Validation with AVISPA Tool
- Conclusion on AADS
- Research project AVANTSSAR

Verification goals

Show asset authenticity & integrity (end-to-end) and confidentiality:

- assets accepted by target have indeed been sent by the supplier
- assets accepted by target have not been modified during transport
- assets remain secret among the SSV instances

Asset authenticity & integrity also hop-by-hop

Correct destination covered:

Name of the intended receiver in signed part, checked by target.
 Signature of the operator acts as installation approval statement

Correct version not modelled:

 Version info is integrity protected, but checks delegated to SSV local environment

www.ct.siemens.com

© Siemens AG, Corporate Technology, Dr. David von Oheimb, 2011

The AVISPA model

- Alice-Bob notation not detailed and precise enough
- Use the specification language of the AVISPA Tool: HLPSL
- Software Signer Verifier (SSV) as parameterized role (node class)
- SDS as communication protocol linking different SSV instances
- Multiple protocol sessions describing individual SW transports

Detailed model omitted here

Results of the AVISPA tools

Details on use of the tools omitted here

Verification successful for small number of protocol sessions

- Model-checkers at their complexity limits, due to
 - parallel signatures, only the latest one being checked
 - multiple instances of central nodes (e.g. manufacturer)

• ...?

Overview

- IT Security at Siemens Corporate Technology
- Software distribution systems
- Common Criteria certification
- Formal security analysis
- Alice-Bob protocol model
- Validation with AVISPA Tool
- Conclusion on AADS
- Research project AVANTSSAR

Conclusion (1) on AADS

- Challenges for AADS development
 - pioneering system design and architecture
 - complex, heterogeneous, distributed system
 - security is critical for both safety and business
- Common Criteria offer adequate methodology for assessment, at least for small components/systems
- Systematic approach, in particular formal analysis, enhances
 - understanding of the security issues
 - quality of specifications and documentation
 - confidence (of Boeing, customers, FAA, etc.) in the security solutions

Conclusion (2) on AADS

Experience with SDS evaluation

- Common Criteria most widely accepted methodology
- Problem of compositional security evaluation not solved
- •Use formal analysis where cost/benefit ratio is best
- Highly precise design and documentation: assumptions, requirements
- Shape system architecture to support security evaluation

Future steps

•Key management aspects:

Public Key Infrastructure (PKI) components etc.

Configuration management

with installation instructions and status/completion reports

Overview

- IT Security at Siemens Corporate Technology
- Software distribution systems
- Common Criteria certification
- Formal security analysis
- Alice-Bob protocol model
- Validation with AVISPA Tool
- Conclusion on AADS

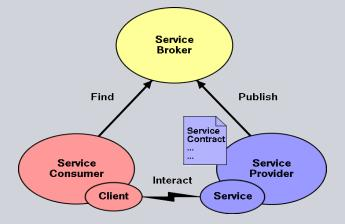
Research project AVANTSSAR



AVANTSSAR – an overview with examples

avantssar.eu

Automated VAlidatioN of



Trust and Security of

Service-oriented ARchitectures

EU FP7-2007-ICT-1, ICT-1.1.4, Strep project no. 216471

Jan 2008 - Dec 2010, 590 PMs, 6M€ budget, 3.8M€ EC contribution

AVANTSSAR project motivation

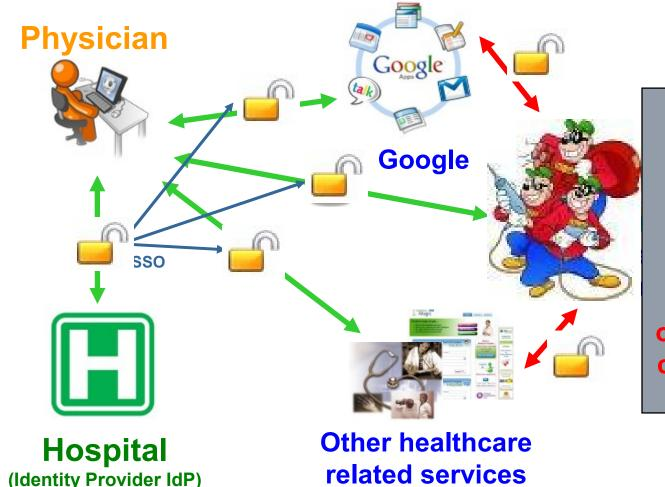
ICT paradigm shift: from components to services, composed and reconfigured dynamically in a demand-driven way.

Trustworthy service may interact with others causing novel trust and security problems.

For the composition of individual services into service-oriented architectures, validation is dramatically needed.



SIEMENS Example 1: Google SAML-based Single Sign-On (SSO)



A malicious service provider can access the data of the physician located at all other services connected via Google SSO

Example 1: Google SAML SSO protocol flaw

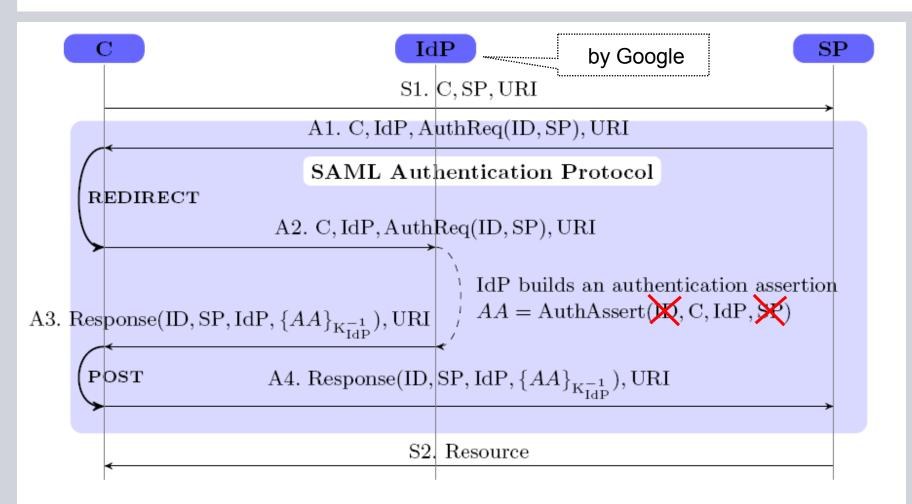


Fig. 1. SP-Initiated SSO with Redirect/POST Bindings

www.ct.siemens.com

AVANTSSAR consortium

Industry

SAP Research France, Sophia Antipolis Siemens Corporate Technology, München IBM Zürich Research Labs (part time) OpenTrust, Paris

Academia

Università di Verona Università di Genova ETH Zürich INRIA Lorraine UPS-IRIT Toulouse IEAT Timisoara

Expertise

Service-oriented enterprise architectures

Security solutions

Standardization and industry migration

Security engineering

Formal methods

Automated security validation

AVANTSSAR main objectives and principles

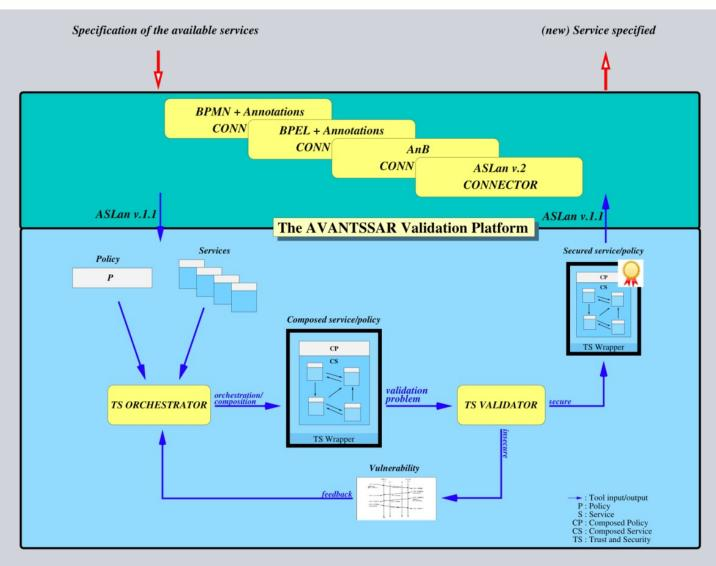
AVANTSSAR product: Platform for formal specification and automated validation of trust and security of SOAs

- Formal language for specifying trust and security properties of services, their policies, and their composition into service-oriented architectures
- Automated toolset supporting the above
- Library of validated industry-relevant case studies

Migration of platform to industry and standardization organizations

- Speed up development of new service infrastructures
- Enhance their security and robustness
- Increase public acceptance of SOA-based systems

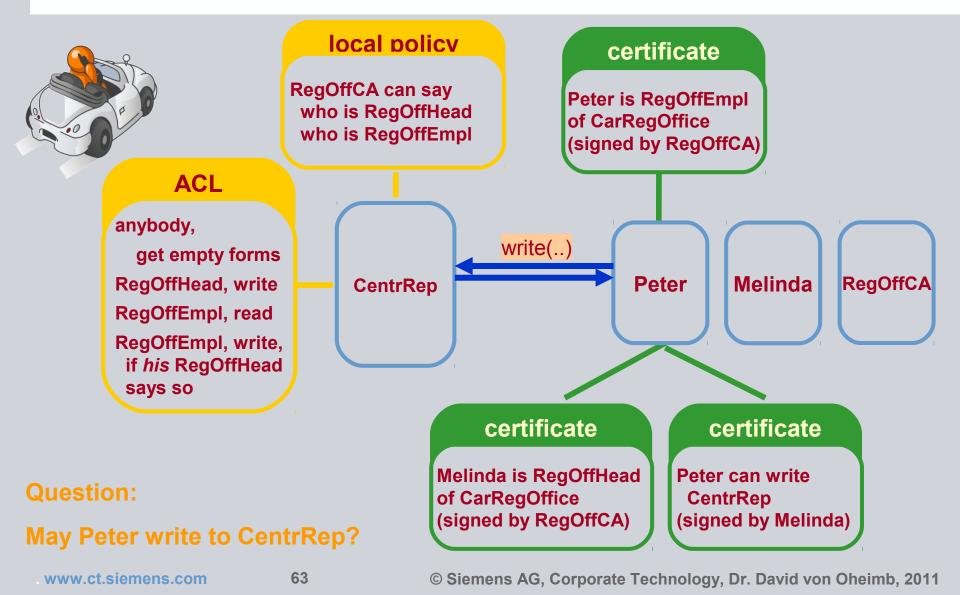
AVANTSSAR project results and innovation



© Siemens AG, Corporate Technology, Dr. David von Oheimb, 2011

www.ct.siemens.com

Example 2: Electronic Car Registration policies



Example 3: Process Task Delegation (PTD)

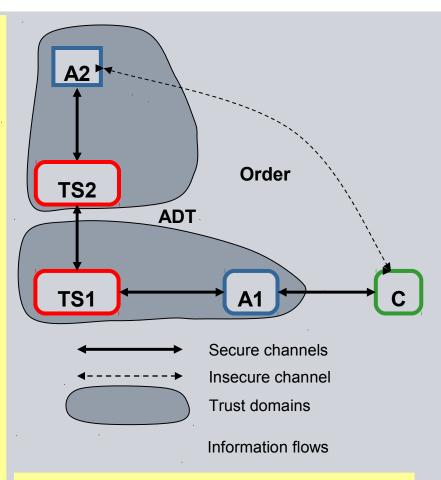
Authorization and trust management via token passing

There are three roles in the protocol (**C**, **A**, **TS**) and potentially several instances for each role The *client* **C** (or *user*) uses the system for SSO, authorization and trust management Each *application* **A** is in one domain, each domain has exactly one active *token server* **TS A1** uses the system to pass to **A2** some **Order** and an **ADT (Authorization Decision Token)**

- Order contains:
 - workflow task information
 - application data

• information about the client **C** and his current activity to be delivered securely (integrity and confidentiality)

- ADT is mainly authorization *attributes* and *decisions* sent via TS1 and TS2, <u>who may weaken it</u>
 must remain unaltered, apart from weakening by TS
 must remain confidential among intended parties
- C, A1, and A2 must be authenticated among each other



Security prerequisites:

PKI is used for A and TS, username & pwd for C TS enforces a strict time-out

© Siemens AG, Corporate Technology, Dr. David von Oheimb, 2011

Example 3: ASLan++ model of A2

```
entity A2 (Actor: agent, TS2: agent) { % Application 2, connected with TokenServer2
 symbols
  C0,C,A1: agent;
  CryptedOrder, Order, Order0, Details, Results, TaskHandle, ADT, HMAC: message;
  SKey: symmetric key;
 body { while (true) {
  select {
   % A2 receives (via some C0) a package from some A1. This package includes encrypted and
   % hashed information. A2 needs the corresponding key and the Authorization Decision Token.
   on (?C0 -> Actor: (?A1.Actor.?TaskHandle.?CryptedOrder).?HMAC): {
    Actor *->* TS2: TaskHandle;
   on (TS2 *->* Actor: (?ADT.?SKey).TaskHandle & CryptedOrder = scrypt(SKey,?Order0,?Details.?C)
      & HMAC = hmac(SKey, A1.Actor.TaskHandle.CryptedOrder)): {
    Results := fresh(); % in general, the result depends on Details etc.
    Actor -> C: Actor.C.A1. scrypt(SKey,Results);
 } } }
 goals
  authentic C A2 Details: C *-> Actor: Details;
  secret Order: secret (Order0, Details.C, {Actor, A1});
```





WP2: ASLan++ supports the formal specification of trust and security related aspects of SOAs, and of static service and policy composition

WP3: Techniques for: satisfiability check of policies, model checking of SOAs w.r.t. policies, different attacker models, compositional reasoning, abstraction

WP4: Deploy second prototype of AVANTSSAR Platform

WP5: Formalization of industry-relevant problem cases as ASLan++ specifications and their validation

WP6: Ongoing dissemination and migration into scientific community and industry



Needham-Schroeder Public Key Protocol TLS client and server

Shaping a Formal Model

Formality Level: should be adequate:

- the more formal, the more precise,
- but requires deeper mastering of formal methods

Choice of Formalism: dependent on ...

- application domain, modeler's experience, tool availability, ...
- formalism should be simple, expressive, flexible, mature

Abstraction Level: should be ...

- high enough to achieve clarity and limit the effort
- Iow enough not to loose important detail

refinement allows for both high-level and detailed description

Formal Security Analysis: Information Required

- Overview: system architecture (components and interfaces), e.g. databases, authentication services, connections,...
- Security-related concepts: actors, assets, states, messages, …
- Threats: which attacks have to be expected.
- Assumptions: what does the environment fulfill.
- Security objectives: what the system should achieve.
 Described in detail such that concrete verification goals can be set up

 e.g. integrity: which contents shall be modifiable by whom, at which times,
 by which operations (and no changes otherwise!)
- Security mechanisms: relation to objectives and how they are achieved.

 e.g. who signs where which contents, and where is the signature checked
 Described precisely but at high level (no implementation details required),
 e.g. abstract message contents/format but not concrete syntax



Development Phases and the Benefits of Formal Analysis

Requirements analysis:

understanding the security issues

- abstraction: concentration on essentials, to keep overview
- genericity: standardized patterns simplify the analysis

Design, documentation:

quality of specifications

enforces preciseness and completeness

Implementation:

effectiveness of security functionality

formal model as precise reference for testing and verification

AVANTSSAR impact: industry migration

Services need to be securely combined according to evolving trust and security requirements and policies.

A rigorous demonstration that a composed SOA meets the security requirements and enforces the application policy will:

- significantly increase customers' confidence
- enable customers to fully exploit the benefits of service orientation

Integration of AVANTSSAR Platform in industrial development environment

The AVANTSSAR Platform will advance the security of industrial vendors' service offerings: validated, provable, traceable.

AVANTSSAR thus strengthens the competitive advantage of the products of the industrial partners.

